
Human Resources Screening Questions **Does your institution have any <u>part-time</u> staff?** 

If you answer **Yes** to this question, you will be provided the screens to report part-time staff.



Part A1 - Full-time Instructional Staff by Academic Rank and Tenure Status - On

Part A1 - Full-time Instructional Staff by Academic Rank and Tenure Status - Annual

Part A1 - Full-time Instructional Staff by Academic Rank and Tenure Status - Less-Than-Annual Contract



Part AT - Full-time Instructional Staff - Without Faculty Status	
Part A1 - Full-time Instructional Staff - Without Faculty Status Number of <u>Full-time</u> Instructional Staff	
Without Faculty Status	
As of November 1, 2015	

# Part A2 - Full-time Instructional Staff by Function Number of <u>Full-time Instructional Staff</u>

### As of November 1, 2015

•Report Primarily Instruction and Instruction Combined with Research and/or Public Service separately, as indicated below

	With		
	vviuri		

# Part A 3 - Full-time Instructional Staff - Totals Total number of Full-time Instructional Staff

As of Nove	ember 1, 2015		
Race/ethnicity	Total men	Total women	Total (men+women)
Nonresident alien	2	3	5
Hispanic/Latino	7	6	13
American Indian or Alaska Native	0	0	0
Asian	6	7	13
Black or African American	2	2	4
Native Hawaiian or Other Pacific Islander	0	0	0
White	52	54	106
Two or more races	1	0	1
Race and ethnicity unknown	0	0	0
Total	70	72	142

Institution: University of South Florida-St Petersburg (448840) User ID: P4488401

Part B1 - Full-time Non-instructional Staff by Occupational Category

Image: Second			

Part B2 - Full-time Non-instructional Staff by Occupational Category and Tenure Status

# Part G - Salary Outlays for Instructional Staff

Salary Outlays

### for Full-time Instructional Staff

## Annual Salary Outlays, 2015-16

•Report the TOTAL ANNUAL salary outlays for the full-time instructional staff reported in the 12 months, 11 months, 10

# Part G - Salary Outlays for Non-instructional Staff Salary Outlays

### for Full-time Non-instructional Staff

# Annual Salary Outlays, 2015-16

Occupational category	<ul> <li>Number of full-time staff</li> <li>(carried forward from previous screens)</li> </ul>	Total annual salary outlays
Research staff	1	86,507
Public Service staff	0	0
Library and Student and Academic Affairs and Other Education Services Occupations 25-4000 + 25-2000 + 25-3000 + 25-9000	44	2,325,615
Management Occupations 11-0000	30	3,563,805
Business and Financial Operations Occupations 13-0000	33	1,848,625
Computer, Engineering, and Science Occupations 15-0000 + 17-0000 + 19-0000	15	915,179
Community, Social Service, Legal, Arts, Design, Entertainment, Sports, and Media Occupations 21-0000 + 23-0000 + 27-0000	39	1,843,361
Healthcare Practitioners and Technical Occupations 29-0000	3	135,681
<u>Service Occupations</u> 31-0000 + 33-0000 + 35-0000 + 37-0000 + 39-0000	48	1,494,412
Sales and Related Occupations 41-0000	0	0
Office and Administrative Support Occupations 43-0000	69	

# Part D - Part-time Staff by Occupational Category Number of <u>Part-time Staff</u> by Occupational Category

### As of November 1, 2015

•Report Hispanic/Latino individuals of any race as Hispanic/Latino

•Report race for non-Hispanic/Latino individuals only

Men			
Race/ethnicity	Instructional staff	Research staff	Public Service staff
Nonresident alien	0	0	C
Hispanic/Latino	3	0	C
American Indian or Alaska Native	0	0	C
Asian	1	0	C
Black or African American	3	0	C

Institution: University of South Florida-St Petersburg (448840) User ID: P4488401						
Part D - Part-time Staff by Num	Part D - Part-time Staff by Occupational Category Number of <u>Part-time Staff</u> by Occupational Category					
	As of Nover					
•Report Hispanic/Latino individuals or	f any race as Hispanic/I					
•Report race for non-Hispanic/Latino	individuais only					
Men						

Institution: University of South Florida-St Petersburg (448840) User ID: P4488401

# Part D - Part-time Staff by Occupational Category Number of Part-time Staff

### As of November 1, 2015

•Report Hispanic/Latino individuals of any race as Hispanic/Latino


•Report race for non-Hispanic/Latino individuals only

#### Men

Race/ethnicity	Management Occupations 11-0000	Business and Financial Operations Occupations 13-0000	Computer, Engineering, and Science Occupations 15-0000 + 17-0000 + 19- 0000	Community, Social Service, Legal, Arts, Design, Entertainment, Sports, and Media Occupations 21-0000 + 23-0000 + 27-0000	Healthcare Practitioners and Technical Occupations 29-0000
<u>Nonresident</u> alien	0	0	0	0	0
Hispanic/Latino	0	0	0	0	0
American Indian or Alaska Native	0	0	0	0	0
Asian	0	0	0	0	0
Black or African American	0	0	0	0	0
Native Hawaiian or Other Pacific Islander	0	0	0	0	0
White	0	0	0	0	0
Two or more races	0	0	0	0	0
<u>Race and</u> ethnicity unknown	0	0	0	0	0
Total men	0	0	0	0	0


Women


women					
Race/ethnicity	Management Occupations 11-0000	Business and Financial Operations Occupations 13-0000	Computer, Engineering, and Science Occupations 15-0000 + 17-0000 + 19- 0000	<u>Community, Social Service,</u> <u>Legal, Arts, Design,</u> <u>Entertainment, Sports, and</u> <u>Media Occupations</u> 21-0000 + 23-0000 + 27-0000	



Native Hawaiian or Other Pacific Islander									
White	14	16	0	0	0	0	4	0	34
Two or more races	0	0	0	0	0	0	0	0	0
Race and ethnicity unknown	0	0	0	0	0	0	0	0	0
Total women	15	18	0	0	0	0	5	0	38
Total (men+women)	24	24	0	0	0	0	10	0	58
Total from prior year	32	14							46

Part E - Part-time Staff by Occupational Category and Tenure Status





nstitution: University of South Florida-St Petersburg (448840	))
Jser ID: P4488401	

Part H - New Hires, Full-time Staff by Occupational Category

	,	ľ	

Institution: University of South Florida-St Petersburg (448840) User ID: P4488401							
Part H - New Hires, Full-time Staff by Occupational Category Number of <u>Newly Hired</u> Full-time Staff							
(Hired full-time between July 1 and October 31, 2015 and still on the payroll of the institution as of November 1, 2015)							
•Report Hispanic/Latino individuals of any race as Hispanic/Latino •Report race for non-Hispanic/Latino individuals only							
	ion-nispanic/L		soniy				
<mark>Men</mark> Race/ethnicity	Management Occupations 11-0000	Business and <u>Financial</u> <u>Operations</u> Occupations	Computer, Engineering, and Science Occupations 15-0000 + 17-0000 + 19- 0000				
		13-0000	0000				

Institution: University of	of South Florida-St	Petersburg	(448840)
User ID: P4488401		-	

Part H - New Hires, Full-time Staff by Occupational Category

Race and ethnicity unknown	0	0	0	0	0	0
Total women	2	0	5	0	0	34

Human Resources Survey Evaluation Were any staff members difficult to categorize? If so, please explain in the box below.

#### Human Resources Component Summary

IPEDS collects important information regarding your institution. All data reported in IPEDS survey components become available in the IPEDS Data Center and appear as aggregated data in various Department of Education reports. Additionally, some of the reported data appears specifically for your institution through the College Navigator website and is included in your institution's Data Feedback Report (DFR). The purpose of this summary is to provide you an opportunity to view some of the data that, when accepted through the IPEDS quality control process, will appear on the College Navigator website and/or your DFR. College Navigator is updated approximately three months after the data collection period closes and Data Feedback Reports will be available through the <u>Data Center</u> and sent to your institution's CEO in November 2016.

Please review your data for accuracy. If you have questions about the data displayed below after reviewing the data reported on the survey screens, please contact the IPEDS Help Desk at: 1-877-225-2568 or <u>ipedshelp@rti.org</u>.

Ig **@**0**@**3 f Q112 q1G Q q 1 7Q q 2 JU