# **IPEDS**

Part Selection

## Part A - Fall Enrollment for Full-Time Undergraduate Students

<sup>+</sup>3, / \*\*4 &3-\_2( ,/ <-) & \$(-\$: -\$/3(<u>1,/1,@2</u>\*,<u>2\*\*, 8%/,-\$</u>30<u>,'2-&</u>,/, 2( ,/ <5@,/F&, ,>žQŽ=Ž=

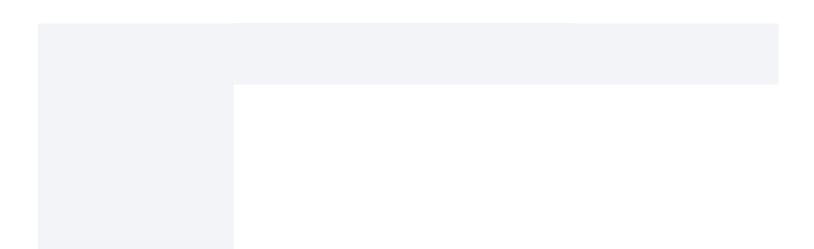
\_\_\_\_

-					
			Non-degree/	Total, <u>full-time</u>	
			n-certificate-seeking	<u>undergraduate</u> students	
Nonresident alien					

\_\_\_\_\_

` 3, / \*\*4 &3-, 2(, / <-) & \$(-\$: -\$' 3θ, <u>/ Ι\_@\$2\*, 2\*\*, &%/, -\$</u>30<u>,' 2-&</u>, /, , 2(, / <5@/ F &, >ž QŽ=Ž=

## Part A - Fall Enrollment for Part-time Undergraduate Students







`3, / \*\*4 &3-, 2( , / <-) & \$(-\$: -\$' 3(<u>1, @\$2\*, 2\*\*, 8%/, -\$3</u>0<u>', 2-8</u>, /, , 2( , / <5@/ F &, ,>ž QŽ=Ž=

•

\_\_\_\_\_

•

#### J &3

		Degree/certificate-s	Non-degree/	Total, <u>part-time</u>	
Students enrolled for credit	<u>First-time</u>	Transf		non-certificate-seeking	undergraduate students

`3, / \*\*4 &3-,2( ,/ <-) & \$\$(-\$: -\$⁄ 3(<u>€, / 1\_@\$2\*,2\*\*, &%, -\$3</u>0,<u>' 2-&</u>, / , 2( ,/ <5@/F&, ,>ž GŽ=Ž=

•

\_ \_\_\_

\_ \_\_\_

\_\_\_\_

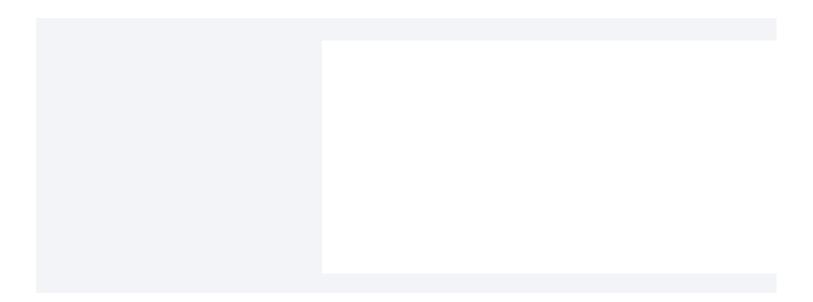
#### •

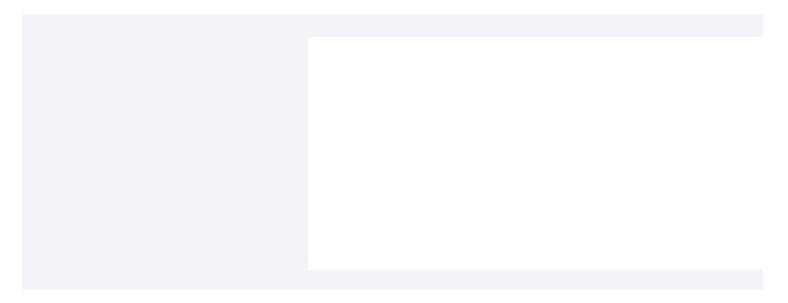
#### J &3

		Degree/certificate-se	eeking		Non-degree/	Total, <u>part-time</u>
Students enrolled for <u>credit</u>	<u>First-time</u>	Transfer-in (non-first-time entering)	<u>Continuing/</u> <u>Returning</u>	Total	non-certificate-seeking	<u>undergraduate</u> students
Nonresident alien				*		*
Hispanic/Latino		4	28	%\$		%\$
American Indian or Alaska Native				*		*
Asian	1		4			ı
Black or African American		1	5	(		(
Native Hawaiian or Other Pacific Islander				*		*
White	2	12	46	(*		(*
Two or more races			6	(		(
Race and ethnicity unknown			2	\$		\$
ı/Ø1 23	%	" +	&"		*	

#### K/4&3

		Degree/certificate-se	Non-degree/	Total, <u>part-time</u>		
Students enrolled for credit	<u>First-time</u>	<u>Transfer-in</u> (non-first-time entering)	<u>Continuing/</u> <u>Returning</u>	Total	non-certificate-seeking	<u>undergraduate</u> students
Nonresident alien	1					






`3, / \*\*4 &3-, 2( , / <-) & \$(-\$: -\$' 3(<u>1, @\$2\*, 2\*\*, 8%/, -\$3</u>0<u>', 2-8</u>, /, , 2( , / <5@/ F &, ,>ž QŽ=Ž=

•

`3, / \*\*4 &3-, 2( , / <-) & \$(-\$: -\$' 3(<u>1, @\$2\*, 2\*\*, 8%/, -\$3</u>0<u>', 2-8</u>, /, , 2( , / <5@/ F &, ,>ž QŽ=Ž=

• •



## Part A - Fall Enrollment by Distance Education Status

#### `3,/\*\*4&3-2(\_/<-)&\$\$(-\$: -\$/3H(<u>\_/1\_@\$2\*,2\*\*,&%/,-\$3</u>0<u>,'2-&</u>/,\_2(\_/<5@/F&,>žQŽ=Ž=

Underg	Graduate Students	
		Glaudale Students
		Undergraduate Students

12\*\*,` 3, / \*\*4 &3-,L/ -2\*(

J &3			
Students enrolled for credit	tull-time students	Total part-time students	Grand total, all students
Nonresident alien	29	5	%)
Hispanic/Latino	62	35	&+
American Indian or Alaska Native	1	2	%
Asian	8	4	" \$
Black or African American	23	28	

12\*\*,` 3, / \*\*4 &3-,L/ -2\*(

J &3			
Students enrolled for credit	Total full-time students	Total part-time students	Grand total, all students
Nonresident alien	853	89	
Hispanic/Latino	384	136	
American Indian or Alaska Native	1	0	
Asian	122	41	
Black or African American	104	26	
Native Hawaiian or Other Pacific Islander	2	1	
White	943	314	
Two or more races	61	18	
Race and ethnicity unknown	78	26	
ı/Ø1 23	\$#),	(' "	%

&) \$

' \$\* "

" (%

" %\*

"#\$'+

%

+&


"\*)

*%*# &&

#### K/4&3

Students enrolled for credit	Total full-time students	Total part-time students	Grand total, all students
Nonresident alien	257	30	\$, +
Hispanic/Latino	154	40	" &)
American Indian or Alaska Native	0	0	*
Asian	77	11	
Black or African American	37	17	')
Native Hawaiian or Other Pacific Islander	0	0	*
White	260	64	%\$)
Two or more races	32	7	%&
Race and ethnicity unknown	36	9	)'
. (04.1.00			





12\*\*,` 3, / \*\*4 &3-,L/ -2\*(

J &3			
Students enrolled for credit	Total full-time students	Total part-time students	Grand total, all students
Nonresident alien	34	0	%)
Hispanic/Latino	24	9	%%
American Indian or Alaska Native	0	0	*
Asian	5	6	
Black or African American	3	4	+
Native Hawaiian or Other Pacific Islander	0	0	*
White	87	46	" %%

12\*\*,` 3, / \*\*4 &3-,L/ -2\*(

J &3			
Students enrolled for credit	Total full-time students	Total part-time students	Grand total, all students
Nonresidentalien	98	6	"*)
Hispanic/Latino	58	35	&%
American Indian or Alaska Native	0	1	н
Asian	16	5	\$"
Black or African American	25	7	%\$
Native Hawaiian or Other Pacific Islander	0	0	*
White	173	75	\$),
Two or more races	12	7	" &
Race and ethnicity unknown	7	2	&
ı/Ø1 23	% &	" %	' \$+

#### K/4&3

Students enrolled for credit	Total full-time students	Total part-time students	Grand total, all students
Nonresidentalien	54	6	(*
Hispanic/Latino	67	12	+&
American Indian or Alaska Native	0	0	*
Asian	22	0	\$\$
Black or African American	23	5	\$,
Native Hawaiian or Other Pacific Islander	0	0	*
White			

12\*\*,` 3, / \*\*4 &3-,L/ -2\*(

J &3

Students enrolled for credit	Total full-time students	Total part-time students	Grand total, all students
Nonresidentalien	511	57	' (,
Hispanic/Latino	515	179	( &)
American India d yn			

## Part B - Fall Enrollment by Age and Gender for Part-time Undergraduate Students

#### `3,/\*\*4&3-\_2(\_/<-)&\$3(-\$: -\$/3<del>((\_/\_\_@2\*\_2\*\*,&%/\_\_\$</del>20<u>'2-&</u>/, 2(\_/<5@/F&, >žQŽ=Ž=

/%\$/32\*

Age	Part-time Undergraduate Students	
	Men	Women

### Part B - Fall Enrollment by Age and Gender for Full-time Graduate Students

#### `3,/\*\*4&3-\_2(\_/<-)&\$\$(-\$: -\$/3H<u>//I\_@\$2\*\_2\*\*,&%/,-\$</u>30<u>'\_2-&</u>/,\_2(\_/<5@/F&,\_>žQŽ=Ž=

#### /%\$/32\*

Age	Eull-time Graduate Students		
	Men	Women	
Under 18	1		
18-19	1		
20-21	28	129	
22-24	831	1,511	
25-29	1,139	1,345	
30-34	454	460	
35-39	183	209	
40-49	170	197	
50-64	72	72	
65 and over	3	5	
Age unknown/unreported	0	8	
ı/Ø?ØŽ ₹ 2/D5/6?/.2/=.?623.=/7.51/;/5/ 9	\$#,\$	%#&%+	

# Part B - Fall Enrollment by Age and Gen Age

Part C - Screening Question

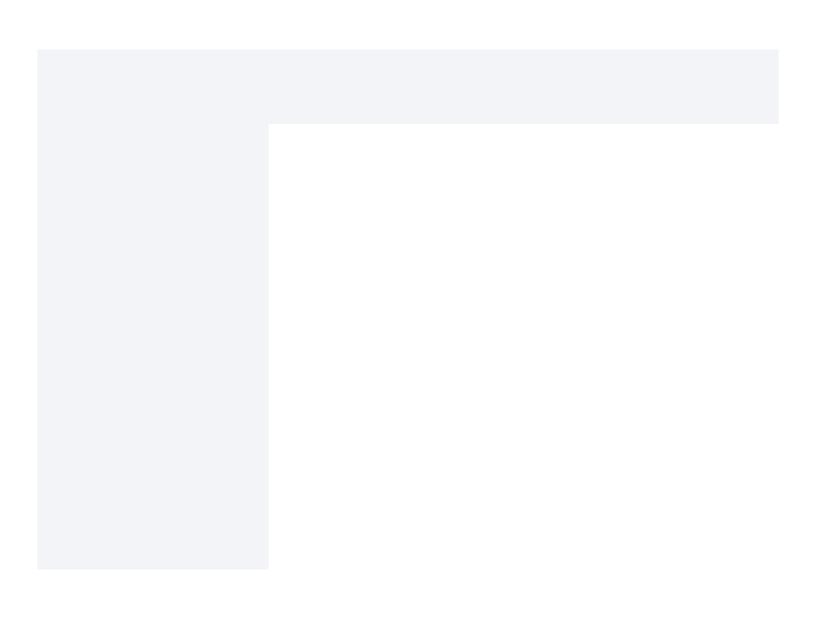
```
*$ 23B/<B/: , <u>E. (-!-$4 & ' &0, &&M#& - & @- &! ( &&A$20: 3' & 0, 2' : 2-& (-: ' &3-( fi &%/, -&' $3_2 2, - NH &3, / **7 $) $3,>Ž,4 / 3-) ( /<0, 2' : 2-$30,) $0) (@ //*/, _ & &&&$530-) &$

O 

O

O</u>
```

# Part C - Residence of First-time Undergraduates



## Part C - Residence of First-time Undergraduates

<sup>−</sup> 3, / \*\*4 &3- 2( , / <-) &\$3(-\$: -\$/ 3(<u>1, /1, @\$2\*, 2\*\*, &%/, -\$3</u>0<u>, '2-&</u>, /, 2( , / <5@, /F&, >ž (Ž=Ž= 2-, \*&2(-, / 3&

State of residence		

#### Part E - First-time Bachelor's Cohort Retention Rates (Part-time)

<u>?&-&3-\$/3?2-&(.</u>! ~ 2, -! -\$4 &Q1\$(-! -\$4 &C2@) &\*/, H; /) /, -, </4 \_12\*\*Ž=>0

- AÆÁlÄÄÅÅBÆİCİpart-time, first-time bachelor's-seekingiçüÄÄÅÆDÇİÆÄDÉEÇİÁBÉBÉDÉ
- ÈADÁÉDERÁLLIÉRREÐÁLÁÇERGIHI I MÍTÍ Í I 100 ARA I RÁALOU DÁÇIJÁÉGENELI I ÇILLIÉRREÐÁLELI LÍLLIÉRREÐÁLAELI Í ÚLIÍ Í Í NÁLALBEDÍDÉAÐÍRENEÁLLIÉRREÐÁLÁBEDELÁG I ÉALAÇÇIBENEÁLEHI I MÍTÍ Í Í ÁCO DÁQUE

- ÇAÊNALERINÊAÎ LÊDAALEBÊÂAÇI, EFALÎA AREQÎNÊ BÇALA LIMARÎNA Î LÎNÎNALAROXININBÎ ÇAÊNALA ELÎ LÎ KEÊ ÂLEGRÎ LEALÇAÊNA ABENDÊ ALHAA Ê LIMÔBÎNÂÊ E DARDINÊ ÊNDÎ ÇAÊNALBERDE AL HAA Î DA BÎNA Ê E DARDINÊ ÊNDÎ ÇAÊNALBERDE AL HAÊ AÊ Â DE ÇE DARDÎ
- ÓAŁBÉDKEWÉAKEAKÖÇBEKÖBŐNKEAKÖSONKEÉÇIFKEDAKO I AÉAKBÉNÇIÇAAKEEGK<u>OVÁKEEGKÖZÁCI I DÉB I A</u>LQUÄAAADÇIL ÉBI LAÉAKAÓÁKIÁAAAKEBDWÉAKEEGKIKEDAKABÉBENKEAKÖSNKŐANL ÉBIÉ I NAKEAFAEEBIIAAK I NOEÁKEGYÜZÖKBE



Part F - Student-to-Faculty Ratio

″-: ' &3-!-/!12@ \*-Bु?2-\$∕

22
22

•

# Prepared by

## Summary

12\*\*;`3, / \*\*4 &3-;″: , 6&B;″: 4 4 2, B

Edit Report					
Fall Enrollme	Fall Enrollment				
Source	Description	Severity	Resolved	Options	
Screen: Part A -	Fall Enrollment for Part-time Undergraduate Students				
Screen: Part E -	First-time Bachelor's Cohort Retention Rates (Full-time)				
Screen: Part E - First-time Bachelor's Cohort Retention Rates (Part-time)					